BATHS & WHIRLPOOLS

EXCLUSIVE WELLNESS



www.cleopatra.n







No part of this publication may be reproduced, stored in a computerised database or published in any form or by any means, whether electronic, mechanical, photocopying, recording or any other means, without prior written permission from Cleopatra B.V.


General terms and conditions of Cleopatra B.V. apply. Price and model changes reserved.

Cleopatra B.V. Oostzijde 295 1508 EN Zaandam Netherlands

www.cleopatra.nl www.cleopatra-wellness.com

— BATHS & WHIRLPOOLS — **TABLE OF CONTENTS**

Bathing in top shape	5	Superwhirl®	60
Bath lines	6	CleoClean	60
Overview	8		00
		Oxynation ⁰²⁻ Oxygen bath	62
WellPool			
Baden	10	Whirlpool built-in power plant	64
Whirlpools	12	Professional user	65
Dimensions	14		
Premium line		Options & Accessories	67
Padan	16		
Baden		Special finishes	70
Whirlpools Dimensions	18 20	Bath edge combinations	73
Dimensions	20	Bath oils & whirlpool cleaner	75
Luxus line		Technical information	76
			70
The power of ergonomics	22		
		Freestanding baths	78
Luxus Solo	24	-	
Whirlpools	26	Model overview	80
Luxus Duo	28		82
Whirlpools	30	Ameland	84
	00	Fiji	86
Luxus Royal	32	Martinique	88
Whirlpools	34	Tahiti	90
	•	Texel	92
Luxus Carmenta	36	Corsica	94
Whirlpools	38	La Palma	
		Pelican	96
Dimensions Luxus line	40	Madeira	98
		Reunion	100
		Whirlpool in a freestanding bathtub	102
Whirlpool systems			
		Dimensions	104
Vital effect of a Cleopatra whirlpool	44		
	10	Technical information	106
Comfort whirlpools	46		
Relax whirlpools	50		
Massage whirlpools	54		
Massage full-body whirlpools	58		



BATHING IN TOP SHAPE

We see the bathroom as the power plant for the house's occupants, where each resident refreshes and new energy.

We offer a suitable solution for every bathroom!

- Deep baths and large range of bath shapes.
- Ergonomically shaped.
- Of the highest quality.
- Bubble baths, massage baths and full-body massage baths.

All baths and whirlpools are made of sanitary acrylic. This unique, scratch-resistant plastic is colourfast, hygienic and especially skin-friendly. Acrylic also has excellent non-slip properties and is easy to clean. The high insulation value of acrylic ensures that the bath water does not cool down quickly.

Cleopatra's whirlpool systems give you complete freedom. At no extra cost, you can, for example, decide where the control panel, pump and/or blower should be placed. Extremely practical in terms of installation.

The location and numbers of air and hydro jets are precisely tailored to bath shape and bath size. However, if you want more jets or jets in a different place, we will be happy to customise a whirlpool.

Cloepatra's patented systems are equipped with the necessary features to keep the bath clean and hygienic. For instance, the jets and the connections are constructed so that the water flows out optimally. In addition, the CleoClean system ensures that the systems from the massage line are blown out. Cleopatra baths and whirlpools offer the possibility of installing the built-in parts in various Special finishes can be supplied. Ask about the possibilities or visit our online special finish configurator.

Cleopatra's has enjoyed the trust of many professional institutions for many years. You will find our baths and whirlpools at Center Parcs, among others, Mercure hotels, Golden Tulip, Amsterdam Arena, Hotel TwentySeven, numerous public saunas, sports institutes, sports funds and municipal swimming pools.

Cleopatra has been the great innovator for many years in the field of bath pleasure. We do not limit ourselves to bathtubs and whirlpools. Our saunas, Aquafun shower steam rooms and steam baths are leading in terms of technology, design and features.

> Whether it is a built-in bath, a freestanding bath or an elaborate massage bath. At Cleopatra, we have been making wellness products since 1966; let us surprise you with the various possibilities!

BATH LINES

PREMIUM LINE

Relaxed bathing! That was the starting point when developing the baths in the Premium Line. On average, they are deeper than 'Regular' baths and even the smallest baths offer enormous space and fit into any interior.

LUXUS LINE

Unique: deep & ergonomic! The shape of the Luxus Line models allow you to immerse your entire body in warm water dipping. The human body was at the centre of the design. Experience this unique comfort as if you were lying in a recliner or sun lounger. The baths in the luxus line series were designed by Van Berlo Studios.


FREESTANDING BATHS

Exclusive freestanding acrylic bathtubs in various unique designs. Easy to install in almost any bathroom or wellness area.

WELLPOOL LINE

Clear lines and shapes without compromising on comfort! The result is a contemporary line, seven sizes and four shapes, each with its own character. The baths of the WellPool series were designed by top designer Robert Bronwasser.

In case of physical complaints, always consult your doctor before using a bath, whirlpool, sauna or any of our other wellness products.



Wellpool line



WellPool square

401 170 x 75 x 50 cm

410 | 180 x 80 x 51 cm

415 190 x 80 x 51 cm

417 190 x 90 x 51 cm



WellPool 405 | 150 x 75 x 51 cm 406 | 160 x 75 x 51 cm 402 | 170 x 75 x 51 cm 420 | 180 x 80 x 51 cm 425 | 190 x 80 x 51 cm



WellPool Soft

430 | 180 x 80 x 51 cm



WellPool lounge 450 | 180 x 85 x 50 cm



Square



Oval

Premium line



Victoria 325 | 200 x 90 x 50 cm



Lugano 335 | Ø 160 x 45 cm 340 | Ø 177 x 45 cm



Ladoga 360 | 190 x 90 x 50 cm



Malawi 370 | 185 x 85 x 50 cm



Almonte 380 | 150 x 150 x 48 cm

Luxury line



Monola L/R 700 | 160 x 90 x 60 cm



lseda 720 | 191 x 89 x 60 cm



Solero 740 | 185 x 90 x 60 cm



Imaza 750 | 180 x 80 x 60 cm



Luxus line



Ladiva 760 | 190 x 90 x 60 cm



Pareva 770 | 190 x 100 x 60 cm



Almeda 780 | 150 x 150 x 60 cm



Magadi 790 | 172 x 172 x 60 cm



Spenida 795 | 195 x 170 x 60 cm



LoungePool 840 | 180 x 90 x 60 cm



LoungePool L/R 850 | 180 x 140 x 60 cm



Vesta L/R 940 | 155 x 135 x 57 cm



Minerva 900 | 170 x 75 x 57 cm



Antonia 910 | 180 x 80 x 57 cm 920 | 190 x 90 x 57 cm



Bellona 930 | 191 x 85 x 57 cm



Carmenta 950 | 185 x 185 x 57 cm

WELLPOOL LINE

The baths in the Wellpool range are the result of contemporary lines, seven sizes and four shapes, each with its own character. The Wellpool baths are designed by top designer Robert Bronwasser.

FEATURES

- Bath made of 5 mm thick acrylic reinforced with polyester.
- Colour visible parts & taps standard chrome.
- Depth 510 mm.
- Dimension drawings page 14.

OPTIONAL (page 67)

- Axor bath tub rim combination (taps).
- LED colour lighting (2 pieces).
- Overflow/empty combination.
- Overflow/empty/inflow combination.
- Hydro-heating.
- Colour parts in special finish.
- Whirlpool system.

ACCESSORIES

- Handle.
- Neck pillow.
- Bath oils.



Loose bath

- → Bathtub set included
- \rightarrow Exclusive overflow/empty combination
- \rightarrow Exclusive whirlpool system

Clear lines and shapes without compromising on comfort!

WellPool	WellPool	WellPool
1500 x 750 x 500 mm 405 1600 x 750 x 500 mm 406 1700 x 750 x 500 mm 401/402	1800 x 800 x 510 mm 410/420/430	1900 x 800 x 510 mm 425/415 1900 x 900 x 510 mm 417
401Square	410 Square	415 Square
• • • • • • • • • • • • • • • • • • •	• • • • • • • • • • • • • • • • • • •	• • • • • • • • • • • • • • • • • • •
	430 Oval	417 Square





WellPool Lounge 450

1800 x 850 x 500 mm

The Lounge variant has 2 different back sides in addition to 4 integrated armrests:

- A 'passive' bevel for pure relaxation
- And an 'active' side to sit up a bit more straight

Complete comfort by:

- Large base size (1340 mm)
- Four armrests
- Two different back sides

WHIRLPOOLS WELLPOOL

Comfort whirlpools	Article number
Spa	8300 10 10
Hydro	8300 10 20
Spa/Hydro	8300 10 30
Relax whirlpools	
Spa	8300 10 70
Hydro	8300 10 80
Spa/Hydro	8300 10 90

Massage whirlpools	Article number
Spa Hydro Spa/Hydro	8300 10 40 8300 10 50 8300 10 60
Oxygenic ⁰²	8300 17 00

Colour of the visible parts is chrome as standard. For special finishes, see page 70.

SPA SYSTEM

Here, air is blown into the bath from the bottom, not straight up but parallel to the bath bottom for even more massage effect. The result is a continuous flow of many thousands of sparkling, large and small air bubbles massaging the surface of the skin.

HYDRO SYSTEM

The pretty little jets in the bath wall are the hydro(water) jets, which provide a water jet that has a powerful and massaging effect on your back, legs and feet. Using the controls, the pulsation and power can be regulated (harder or softer).

COMBI SYSTEM (SPA/HYDRO)

The combi system cleverly combines the powerful water jets from the bath wall with the bubble effect of the thousands of large and small air bubbles from the bottom. But if you wish, you can also switch off either!





COMFORT WHIRLPOOL

WHIRLPOOL RELAX

WHIRLPOOL MASSAGE

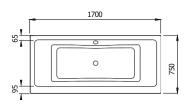
	COMFO	RLPOOL	WIIIF		RELAX	WHIRLPOOL MASSAGE			
WELLPOOL	SPA	HYDRO	SPA & HYDRO	SPA	HYDRO	SPA & HYDRO	SPA	НҮДКО	SPA & HYDRO
Bath frame with legs	 	\checkmark	\checkmark	\checkmark	~	 	~	~	\checkmark
Overflow/empty combination	 	~	~	~	~	\checkmark	~	~	
Whirlpool system									
Spa power control	\checkmark		\checkmark	\checkmark		\checkmark	\checkmark		\checkmark
Spa Pulsation				~					
Spa Nablaas				· ·					
Hydro power control		\checkmark							
Hydro pulsation									
Superwhin®									
CleoClean								~	~
Operation							_		
Poolmaster One									
Poolmaster Touch	•	•	•						
Poolmaster Deluxe							~	 ✓ 	
Number of Jets									
Spa jets - bottom	16		16	16		16	16		16
Hydro jets - side		6	6		6	6		8	8
Hydro jets - feet		2	2		6	6		8	8
Hydro jets - back		2	2		6	6		8	8
Colour parts									
Standard in chrome	 	\checkmark	\checkmark	~	\checkmark	\checkmark	\checkmark	\checkmark	\checkmark
Special finishes (optional)	~	~	~	\checkmark	~	~	~	~	~
Optional									
Bath rim combination		~	~	~	~	~	~	~	
Colour lighting LED									
Overflow/empty/inflow combination									
Hydro water heating		~	· ·		 Image: A start of the start of	 Image: A start of the start of		· ·	· ·
Accessories									
Handle Neck pillow	 ✓ ✓ 		×	×		×	× ×	×	

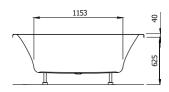
DIMENSIONS

WellPool Square

401

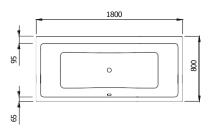
1700 x 750 mm Capacity. Capacity. 170L (incl. 1pers.)

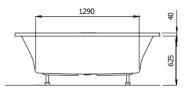




WellPool Square

410 1800 x 800 mm Capacity. Capacity. 227L (incl. 1pers.)

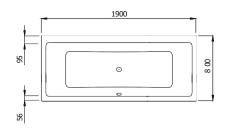


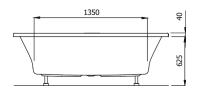


WellPool Square

415

1900 x 800 mm Capacity. Capacity 247L (incl. 1pers.)

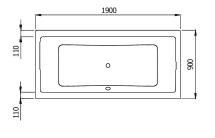


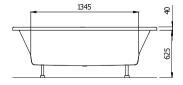


WellPool Square

417

1900 x 900 mm Capacity. Capacity. 260L (incl. 1pers.)

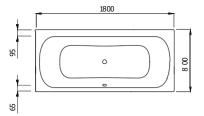


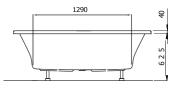


WellPool Oval

430

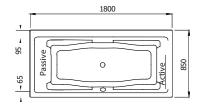
1800 x 800 mm Capacity. Capacity. 212L (incl. 1pers.)

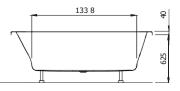




WellPool Lounge

450 1800 x 850 mm Capacity. Capacity. 245L (incl. 1pers.)





Please note! When using a bath edge combination, we recommend leaving a 5 cm wide tile strip free between the bath and the wall.

Depth +/- 500 mm

All WellPool baths are supplied with a pot set (supplied separately). All whirlpools are delivered with frame, adjustable legs and overflow/empty combination.

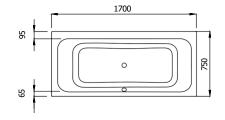
WellPool Soft

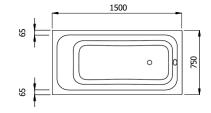
402

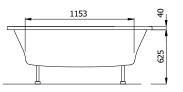
1700 x 750 mm Capacity. Capacity. 166L (incl. 1pers.)

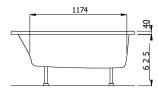
WellPool Soft

405 1500 x 750 mm Capacity. Capacity. 142L (incl. 1pers.)





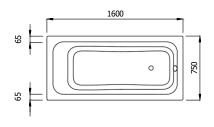


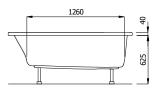


WellPool Soft

406

1600 x 750 mm Capacity. Capacity. 150L (incl. 1pers.)

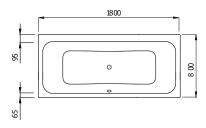


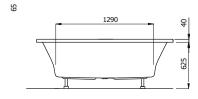


WellPool Soft

420

1800 x 800 mm Capacity. Capacity. 222L (incl. 1pers.)

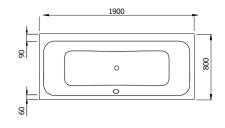


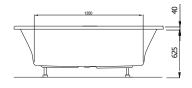


WellPool Soft

425

1900 x 800 mm Capacity. Capacity. 242L (incl. 1pers.)





PREMIUM LINE

Relaxed bathing! That was the starting point when developing the baths in the Premium ^{line}. On average, they are deeper than 'ordinary' baths and even the smallest baths offer plenty of space and fit into any interior.

FEATURES

- Bath made of 5 mm thick acrylic reinforced with polyester.
- Colour visible parts & taps standard chrome.
- Depth 400 500 mm.
- Dimension drawings see page 20.

OPTIONAL (page 67)

- Axor bath tub rim combination (taps).
- LED colour lighting (2 pieces).
- Overflow/empty combination.
- Overflow/empty/inflow combination.
- Hydro-heating.
- Colour parts in special finish.

ACCESSORIES

- Handle.
- Neck pillow.
- Bath oils.



Relaxed bathing; the starting point of Premium baths.

Loose bath

- \rightarrow Bathtub set included
- \rightarrow Exclusive overflow/empty combination
- \rightarrow Exclusive whirlpool system

Malawi 370

1850 x 850 x 500 mm

Ladoga 360

1900 x 900 x 500 mm

Victoria 325

2000 x 900 x 500 mm



Shown here with Spa/Hydro system

Almonte 380

1500 x 1500 x 480 mm



Shown here with Spa/Hydro system



Shown here with Spa/Hydro system

Lugano 340

1770 mm round Depth: 445 mm



Shown here with Spa/Hydro system



Shown here with Spa/Hydro system

Lugano 335

1600 mm round Depth: 410 mm



Shown here with Spa/Hydro system

WHIRLPOOLS PREMIUM BATHS

Comfort whirlpools	Article number
Spa	8300 11 10
Hydro	8300 11 20
Spa/Hydro	8300 11 30
Relax whirlpools	
Spa	8300 11 70
Hydro	8300 11 80
Spa/Hydro	8300 11 90

Massage whirlpools	Article number
Spa Hydro Spa/Hydro	8300 11 40 8300 11 50 8300 11 60
Oxygene ^{o2}	8300 17 00

Colour of the visible parts is chrome as standard. For special finishes, see page 70.

SPA SYSTEM

Here, air is blown into the bath from the bottom, not straight up but parallel to the bath bottom for even more massage effect. The result is a continuous flow of many thousands of sparkling, large and small air bubbles massaging the surface of the skin.

HYDRO SYSTEM

The pretty little jets in the bath wall are the hydro(water) jets, which provide a water jet that has a powerful and massaging effect on your back, legs and feet. Using the controls, the pulsation and power can be regulated (harder or softer).

COMBI SYSTEM (SPA/HYDRO)

The combi system cleverly combines the powerful water jets from the bath wall with the bubble effect of the thousands of large and small air bubbles from the bottom. But if you wish, you can also switch off either!







COMFORT WHIRLPOOL

WHIRLPOOL RELAX

WHIRLPOOL MASSAGE

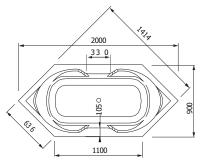
	COMFORT WHIRLPOOL			WILL	CLPUUL	KELAA	WHIRLPOOL MASSAGE		
PREMIUM	SPA	HYDRO	SPA & HYDRO	SPA	HYDRO	SPA & HYDRO	SPA	НҮДКО	SPA & HYDRO
Bath frame with legs	 ✓ 	\checkmark	\checkmark	~	\checkmark	~		\checkmark	\checkmark
Overflow/empty combination	~	~	~	~	~	<	~	~	~
Whirlpool system							-		
Spa plus/min	~			\checkmark					~
Spa Pulsation									
Spa Nablaas									
Hydro power control				•					
Hydro pulsation									
Superwhint®									
CleoClean									
Operation									
Poolmaster One									
Poolmaster Touch			· ·						
Poolmaster Deluxe									
Number of Jets									
Spa jets - bottom	16		16	16		16	16		16
Hydro jets - side		6	6		6	6		8	8
Hydro jets - feet		2	2		6	6		8	8
Hydro jets - back		2	2		6	6		8	8
Colour parts									
Standard in chrome	\checkmark	\checkmark	\checkmark	\checkmark	\checkmark	\checkmark	\checkmark	\checkmark	\checkmark
Special finishes (optional)	 ✓ 	~	 Image: A start of the start of	\checkmark	 Image: A start of the start of	 Image: A start of the start of	~	 	<
Optional							_		
Bath rim combination									
Colour lighting LED									
Overflow/empty/inflow combination									
Hydro water heating	•								
		•	•					•	•
Accessories		·							
Handle	~	~	\checkmark	\checkmark	~	\checkmark	~	~	\checkmark
Neck pillow	\checkmark	\checkmark	\checkmark	\checkmark	\checkmark	\checkmark	~	\checkmark	\checkmark
Bath oils	 ✓ 	\checkmark		\checkmark	\checkmark	\checkmark	~	\checkmark	\checkmark

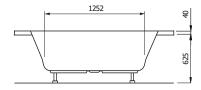
DIMENSIONS

Victoria

325

2000 x 900 mm Capacity. Capacity. 200L (incl. 1pers.)

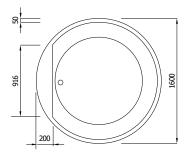


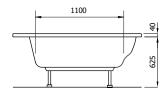


Lugano

335

1600 mm diameter Capacity. Capacity. 270L (incl. 1pers.)

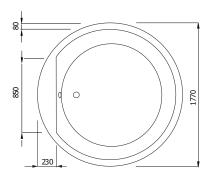


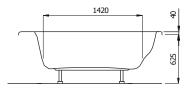


Lugano

340

1770 mm diameter Capacity. Capacity. 400L (incl. 1pers.)



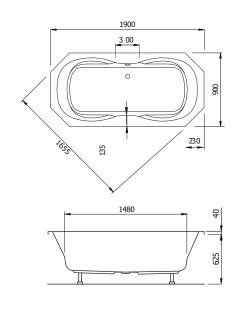


Depth +/- 500 mm All Premium baths come with a set of legs (supplied separately). All whirlpools are delivered with frame and adjustable legs.

Ladoga

360

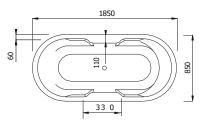
1900 x 900 mm Capacity. Capacity. 234L (incl. 1pers.)

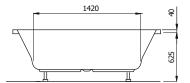


Malawi

370

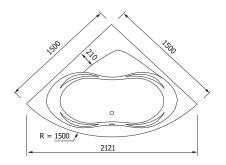
1850 x 850 mm Capacity. Capacity. 260L (incl. 1pers.)

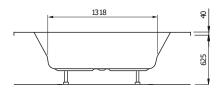





Almonte

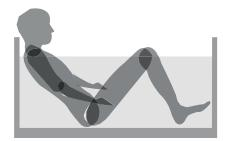
380 1500 x 1500 mm Capacity. Capacity. 214L (incl. 1pers.)





THE POWER OF ERGONOMICS



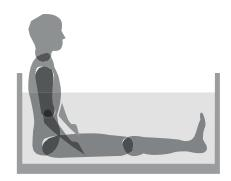


Scenario 1

Traditional flat-bottom pool is too small and shallow; sinking under means knees above water.

Scenario 2

Traditional flat-bottom pool is shallow, allowing the upper body to rise above the water if the legs are submerged.



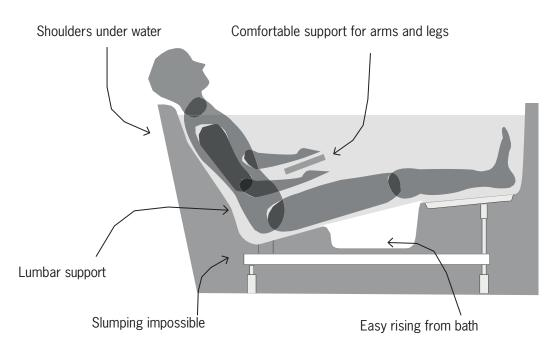


Scenario 3

Traditional flat-bottom pool is too big and shallow, this tends to make people sink out from under and float.

Ergonomic bath

In an ergonomic bathtub, the body is sufficiently supported to fully relax. Do not compromise on your wellness experience and so go for an ergonomic bath by Cleopatra!



LUXUS LINE SOLO

Submerged up to your neck without cold knees. The Luxus line Solo models are extremely popular due to their depth of 600 mm.

FEATURES

- Bath made of 5 mm thick acrylic reinforced with polyester.
- Colour visible parts & taps standard chrome.
- Depth 600 mm.
- Dimension drawings see page 40.

OPTIONAL (page 67)

- Axor bath tub rim combination (mixer set).
- LED colour lighting (2 pieces).
- Overflow/empty/inflow combination.
- Hydro-heating.
- Colour parts in Special finish.

ACCESSORIES

- Handle.
- Neck pillow.
- Bath oils.



Loose bath → Exclusive whirlpool system → Including overflow/empty combination → Including frame

Unique: spacious, deep ergonomic baths

Solero 740

1850 x 900 x 600 mm



Shown here with Spa/Hydro system

Bellona 930

1910 x 850 x 570 mm



Shown here with no system

Iseda 720

1910 x 890 x 600 mm



Shown here with Spa/Hydro system

Monola 700 L 1600 x 900/600 x 600 mm



Shown here on the left with Spa/Hydro system

Minerva 900

1700 x 750 x 570 mm



Shown here without system

Monola 700 R 1600 x 900/600 x 600 mm



Shown here, right-hand model with Spa/Hydro system

WHIRLPOOLS LUXUS SOLO

Comfort whirlpools	Article number
Spa Hydro Spa/Hydro	8300 12 10 8300 12 20 8300 12 30
Relax whirlpools	
Spa Hydro	8300 14 10 8300 14 20 Spa/Hydro8
300 14 30	000, 11, 01, 00

Massage whirlpools	Article number
Spa Hydro Spa/Hydro	8300 12 40 8300 12 50 8300 12 60
Full Body (Solero & Minerva)	8300 15 20
Oxygenic ⁰²	8300 17 00

Colour of the visible parts is chrome as standard. For special finishes, see page 70.



SPA SYSTEM

Here, air is blown into the bath from the bottom, not straight up but parallel to the bath bottom for even more massage effect. The result is a continuous flow of many thousands of sparkling, large and small air bubbles massaging the surface of the skin.



HYDRO SYSTEM

The pretty little jets in the bath wall are the hydro(water) jets, which provide a water jet that has a powerful and massaging effect on your back, legs and feet. Using the controls, the pulsation and power can be regulated (harder or softer).



COMBI SYSTEM (SPA/HYDRO)

The combi system cleverly combines the powerful water jets from the bath wall with the bubble effect of the thousands of large and small air bubbles from the bottom. But if you wish, you can also switch off either!



FULL BODY MASSAGE

Unique system developed by Cleopatra for the demanding user looking for a full-body massage. The water jets are placed not only in the side wall but also in the bottom - creating a wonderful massage that can be adjusted in power.

COMFORT WHIRLPOOL

WHIRLPOOL RELAX

WHIRLPOOL MASSAGE

LUXUS SOLO BATHS	SPA	HYDRO	SPA & HYDRO	SPA	HYDRO	SPA & HYDRO	SPA	HYDRO	SPA & HYDRO	FULL BODY
Bath frame with legs		 Image: A start of the start of	~	~	 		\checkmark	\checkmark	\checkmark	\checkmark
Overflow/empty combi	~	~	~	\checkmark	~	~	 Image: A start of the start of	~	 Image: A start of the start of	~
Whirlpool system							-			
Spa power control							\checkmark		\checkmark	
Spa Pulsation										
Spa Nablaas										
Hydro power control										
Hydro pulsation		•								
Superwhirl®										
CleoClean										
Hydro 2 pumps	_									
Operation		1					-	1		
Poolmaster One	\checkmark	\checkmark								
Poolmaster Touch				\checkmark	 	\checkmark				
Poolmaster Deluxe							~	~	<	~
Number of Jets				-			-			-
Spa jets - bottom	16		16	16		16	16		16	
Spa / Hydro combi floor										16
Hydro jets - side		6	6		6	6		8	8	8
Hydro jets - feet		2	2		4	4		4	4	4
Hydro jets - back		2	2		8	8		12	12	12
Colour parts				_			-			
Standard in chrome					\checkmark					
Special finishes (optional)				· ·						
										-
Optional										
Bath rim combination	\checkmark	\checkmark	\checkmark	\checkmark	\checkmark	\checkmark	\checkmark	\checkmark	\checkmark	\checkmark
Colour lighting LED	\checkmark	\checkmark	\checkmark	\checkmark	\checkmark	\checkmark	\checkmark	\checkmark	\checkmark	\checkmark
Overflow/empty/walk-in	 	\checkmark	\checkmark	\checkmark	\checkmark	\checkmark	\checkmark	\checkmark	\checkmark	\checkmark
Hydro water heating		~	~		~	 Image: A start of the start of		~	 Image: A start of the start of	~
Accessories										
Handle	~	~	\checkmark	~	~	\checkmark	~	~	~	\checkmark
Neck pillow	 	\checkmark	\checkmark	\checkmark	\checkmark	 	\checkmark	\checkmark	\checkmark	\checkmark
Bath oils	-	-			-					

LUXUS LINE DUO

The size and shape allow 2 people in a Luxus Duo bath to both lie submerged up to their shoulders. The human body was at the centre of the design. Experience the unique comfort as if you were lying in a two-person recliner.

FEATURES

- Bath made of 5 mm thick acrylic reinforced with polyester.
- Colour visible parts & taps standard chrome.
- Depth 600 mm.
- Dimension drawings see page 40.

OPTIONAL (page 67)

- Axor bath tub rim combination (taps) .
- LED colour lighting (2 pieces).
- Overflow/empty/inflow combination.
- Hydro-heating.
- Colour parts in Special finish.

ACCESSORIES

- Handle.
- Neck pillow.
- Bath oils.



Loose bath \rightarrow Exclusive whirlpool system \rightarrow Including overflow/empty combination \rightarrow Including frame

Double unique: spacious, deep and ergonomic baths for two!

Loungepool 840

1800 x 900 x 600 mm



Shown here with Spa/Hydro system

Pareva 770

1900 x 1000 x 600 mm



Shown here with Spa/Hydro system

lmaza 750

1800 x 800 x 600 mm

Pictured here with Spa/Hydro system

Antonia 910 1800 x 800 x 570 mm



Shown here without system

Ladiva 760

1900 x 900 x 600 mm



Shown here with Spa/Hydro system

Antonia 920 1900 x 900 x 570 mm



Shown here without system

WHIRLPOOLS LUXUS DUO

Comfort whirlpools	Article number	I
Spa Hydro Spa/Hydro	8300 12 10 8300 12 20 8300 12 30	
Relax whirlpools		I
Spa Hydro	8300 14 10 8300 14 20	(
	Spa/Hydro8	(
300 14 30		9

Massage whirlpools	Article number
Spa Hydro Spa/Hydro	8300 12 40 8300 12 50 8300 12 60
Full Body	8300 15 30
Oxygene ⁰²	8300 17 00

Colour of the visible parts is chrome as standard. For special finishes, see page 70.



SPA SYSTEM

Here, air is blown into the bath from the bottom, not straight up but parallel to the bath bottom for even more massage effect. The result is a continuous flow of many thousands of sparkling, large and small air bubbles massaging the surface of the skin.



HYDRO SYSTEM

The pretty little jets in the bath wall are the hydro(water) jets, which provide a water jet that has a powerful and massaging effect on your back, legs and feet. Using the controls, the pulsation and power can be regulated (harder or softer).



COMBI SYSTEM (SPA/HYDRO)

The combi system cleverly combines the powerful water jets from the bath wall with the bubble effect of the thousands of large and small air bubbles from the bottom. But if you wish, you can switch off either!



FULL BODY MASSAGE

Unique system developed by Cleopatra for the demanding user looking for a full-body massage. The water jets are placed not only in the side wall but also in the bottom - creating a wonderful massage that can be adjusted in power.

WHIRLPOOL MASSAGE

COMFORT WHIRLPOOL

LUXUS DUO BATHS	COMFORT WHIRLPOOL			WHIRLPOOL RELAX			WHIRLPOOL MASSAGE			
	SPA	НУДКО	SPA & HYDRO	SPA	НУДКО	SPA & HYDRO	SPA	НУРКО	SPA & HYDRO	FULL BODY
Bath frame with legs	~	\checkmark	\checkmark	\checkmark	~	\checkmark	\checkmark	~	\checkmark	\checkmark
Overflow/empty combi	×	~	~	~	~	 Image: A start of the start of	~	~	~	~
Whirlpool system							-			
Spa power control	\checkmark		\checkmark	\checkmark		\checkmark	\checkmark		\checkmark	\checkmark
Spa Pulsation				\checkmark		\checkmark	\checkmark		\checkmark	\checkmark
Spa Nablaas	 ✓ 		\checkmark	~		\checkmark	\checkmark		 	\checkmark
Hydro power control		~	\checkmark		\checkmark	\checkmark		\checkmark	\checkmark	\checkmark
Hydro pulsation					\checkmark	\checkmark		\checkmark		\checkmark
Superwhirk®								\checkmark	\checkmark	\checkmark
CleoClean								\checkmark	\checkmark	\checkmark
Hydro 2 pumps										\checkmark
Operation									1	
Poolmaster One	 	~	\checkmark							
Poolmaster Touch				\checkmark	\checkmark	\checkmark				
Poolmaster Deluxe							~	~	 Image: A start of the start of	~
Number of Jets										-
Spa jets - bottom	16		16	16		16	16		16	
Spa / Hydro combi floor										16
Hydro jets - side		6	6		6	6		8	8	8
Hydro jets - feet		2	2		6	6		12	12	12
Hydro jets - back		2	2		6	6		12	12	12
Colour parts							_			
Standard in chrome		\checkmark	\checkmark	\checkmark	\checkmark	\checkmark	\checkmark	~	\checkmark	\checkmark
Special finishes (optional)		•	~	×	<hr/>		·	· ·		
Optional										
Bath rim combination										
Colour lighting LED										
Overflow/empty/walk-in										
Hydro water heating		~					<u> </u>			
Accessories										
Accessories Handle		~		~						
Accessories Handle Neck pillow	 ✓ ✓ 	 		×	~	~	×	 		×

WHIRLPOOL RELAX

LUXUS LINE ROYAL

Large, spacious and luxurious; does a corner shape suit your bathroom better? Then choose one of the Luxus Royal baths and enjoy the same comfort as with the Duo and Solo.

FEATURES

- Bath made of 5 mm thick acrylic reinforced with polyester.
- Colour visible parts & taps standard chrome.
- Depth 600 mm.
- Dimension drawings see page 40.

OPTIONAL (page 67)

- Axor bath tub rim combination (taps).
- LED colour lighting (2 pieces).
- Overflow/empty combination.
- Overflow/empty/inflow combination.
- Hydro-heating.
- Colour parts in special finish.

ACCESSORIES

- Handle.
- Neck pillow.
- Bath oils.



Loose bath

 \rightarrow Exclusive whirlpool system

- \rightarrow Including overflow/empty combination
- \rightarrow Including frame

Almeda 780

1500 x 1500 x 600 mm



Shown here with Spa/Hydro system

Very unique: spacious, deep and very comfortable

Magadi 790

1720 x 1720 x 580 mm



Pictured here with Spa/Hydro system

L/RLounge Pool 850 L/R

1800 x 1400 / 600 x 590 mm



Shown here with spa system



Exact number of jets see page 35.

Vesta 940 1550 x 1350 x 570 mm

Spenida 795

1950 x 1700 x 600 mm













Shown here with Spa/Hydro system

WHIRLPOOLS LUXUS ROYAL

Comfort whirlpools	Article number	I
Spa Hydro Spa/Hydro	8300 13 10 8300 13 20 8300 13 30	
Relax whirlpools		I
Spa Hydro	8300 13 70 8300 13 80	
	Spa/Hydro8	(
300 13 90		\$

Massage whirlpools	Article number
Spa Hydro Spa/Hydro	8300 13 40 8300 13 50 8300 13 60
Full Body	8300 15 40
Oxygene ⁰²	8300 17 10

Colour of the visible parts is chrome as standard. For special finishes, see page 70.



SPA SYSTEM

Here, air is blown into the bath from the bottom, not straight up but parallel to the bath bottom for even more massage effect. The result is a continuous flow of many thousands of sparkling, large and small air bubbles massaging the surface of the skin.



HYDRO SYSTEM

The pretty little jets in the bath wall are the hydro(water) jets, which provide a water jet that has a powerful and massaging effect on your back, legs and feet. Using the controls, the pulsation and power can be regulated (harder or softer).



COMBI SYSTEM (SPA/HYDRO)

The combi system cleverly combines the powerful water jets from the bath wall with the bubble effect of the thousands of large and small air bubbles from the bottom. But if you wish, you can switch off either!



FULL BODY MASSAGE

Unique system developed by Cleopatra for the demanding user looking for a full-body massage. The water jets are placed not only in the side wall but also in the bottom - creating a wonderful massage that can be adjusted in power.



WHIRLPOOL MASSAGE

COMFORT WHIRLPOOL

	COMFOR	COMFORT WHIRLPOOL			WHIRLPOOL RELAX			WHIRLPOOL MASSAGE			
LUXUS ROYAL BATHS	SPA	НҮРКО	SPA & HYDRO	SPA	НҮРКО	SPA & HYDRO	SPA	HYDRO	SPA & HYDRO	FULL BODY	
Bath frame with legs	\checkmark	\checkmark	\checkmark	\checkmark	\checkmark	\checkmark	\checkmark	\checkmark	\checkmark	\checkmark	
Overflow/empty combi	 Image: A start of the start of	~	~	~	~	 Image: A start of the start of	~	~	 Image: A start of the start of	\checkmark	
Whirlpool system				-						-	
Spa power control	\checkmark		\checkmark	\checkmark		\checkmark	\checkmark		\checkmark	\checkmark	
Spa Pulsation				\checkmark		\checkmark	\checkmark		\checkmark	\checkmark	
Spa Nablaas	 		\checkmark	\checkmark		\checkmark	~		\checkmark	\checkmark	
Hydro power control		~	~		\checkmark	\checkmark		~	\checkmark	\checkmark	
Hydro pulsation					\checkmark	\checkmark		~	\checkmark	\checkmark	
Superwhirt®								\checkmark	\checkmark	\checkmark	
CleoClean								\checkmark	\checkmark	\checkmark	
Hydro 2 pumps										\checkmark	
Operation											
Poolmaster One	\checkmark	\checkmark	\checkmark								
Poolmaster Touch				\checkmark	\checkmark	\checkmark					
Poolmaster Deluxe							 	\checkmark	 	~	
Number of Jets	00		00	00		00	00		00	_	
Spa jets - bottom	20		20	20		20	20		20		
Spa / Hydro combi floor		6	6			6		6	6	20	
Hydro jets - side		6	6		6	6		6	6	8	
Hydro jets - feet		2	2		2	2		2	2	4	
Hydro jets - back		2 x 2	2 x 2		2 x 6	2 x 6		2 x 12	2 x 12	2 x 12	
Colour parts				-							
Standard in chrome	\checkmark	\checkmark	\checkmark	\checkmark	\checkmark	\checkmark	\checkmark	\checkmark	\checkmark	\checkmark	
Special finishes (optional)	 Image: A start of the start of	~	~	~	~	\checkmark	\checkmark	\checkmark	\checkmark	\checkmark	
Optional											
Bath rim combination	\checkmark	\checkmark	\checkmark	\checkmark	\checkmark	\checkmark	\checkmark	\checkmark	\checkmark	\checkmark	
Colour lighting LED		\checkmark	\checkmark	\checkmark	\checkmark	\checkmark	\checkmark	\checkmark	\checkmark	\checkmark	
Overflow/empty/walk-in	\checkmark	\checkmark	\checkmark	\checkmark	\checkmark	\checkmark	\checkmark	\checkmark	\checkmark	\checkmark	
Hydro water heating		\checkmark	\checkmark		\checkmark	\checkmark		\checkmark	\checkmark	\checkmark	
Accessories											
Handle											
Neck pillow											
Bath oils											

WHIRLPOOL RELAX

LUXUS CARMENTA

The Luxus Carmenta is a top model: a beautifully sleek bath with cushion in colour. With its lovely seat shape and depth, you are quickly submerged; complemented by a whirlpool system, you will make it an unforgettable experience.

FEATURES

- Bath made of 5 mm thick acrylic reinforced with polyester.
- Colour visible parts & taps standard chrome.
- Depth 570 mm.
- Dimension drawings see page 42.

OPTIONAL (page 67)

- Axor bath tub rim combination (taps) .
- LED colour lighting (2 pieces).
- Overflow/empty/inflow combination.
- Hydro-heating.
- Colour parts in special finish.

ACCESSORIES

- Handle.
- Neck pillow.
- Bath oils.



Loose bath

 \rightarrow Exclusive whirlpool system

 \rightarrow Including overflow/empty combination

 \rightarrow Including frame

Sleek design: spacious deep and luxurious.

Carmenta 950

1850 x 1850 x 570 mm



Luxus Carmenta pictured here with Relax Spa/Hydro. Special finish polished Gold.

WHIRLPOOLS LUXUS CARMENTA

Comfort whirlpools	Article number	M
Spa Hydro Spa/Hydro	8300 14 10 8300 14 20 8300 14 30	S H S
Relax whirlpools		Fi
Spa Hydro	8300 14 70 8300 14 80	0
300 14 90	Spa/Hydro8	Co sp

Massage whirlpools	Article number				
Spa Hydro Spa/Hydro	8300 14 40 8300 14 50 8300 14 60				
Full Body	8300 15 50				
Oxygenic ⁰²	8300 17 10				

Colour of the visible parts is chrome as standard. For special finishes, see page 70.



SPA SYSTEM

Here, air is blown into the bath from the bottom, not straight up but parallel to the bath bottom for even more massage effect. The result is a continuous flow of many thousands of sparkling, large and small air bubbles massaging the surface of the skin.



HYDRO SYSTEM

The pretty little jets in the bath wall are the hydro(water) jets, which provide a water jet that has a powerful and massaging effect on your back, legs and feet. Using the controls, the pulsation and power can be regulated (harder or softer).



COMBI SYSTEM (SPA/HYDRO)

The combi system cleverly combines the powerful water jets from the bath wall with the bubble effect of the thousands of large and small air bubbles from the bottom. But if you wish, you can also switch off either!



FULL BODY MASSAGE

Unique system developed by Cleopatra for the demanding user looking for a full-body massage. The water jets are placed not only in the side wall but also in the bottom - creating a wonderful massage that can be adjusted in power.



WHIRLPOOL MASSAGE

COMFORT WHIRLPOOL

	SPA	ΗΥDRO	SPA & HYDRO	SPA	HYDRO	SPA & HYDRO	SPA	HYDRO	SPA & HYDRO	FULL BODY
Bath frame with legs	 ✓ 	 	\checkmark	\checkmark	\checkmark	\checkmark	\checkmark	\checkmark	\checkmark	\checkmark
Overflow/empty combi	~	~	<	~	~	 	 	~	 Image: A start of the start of	~
Whirlpool system				-			-			-
Spa plus/min	~		\checkmark	\checkmark		\checkmark	\checkmark		\checkmark	\checkmark
Spa Pulsation										
Spa Nablaas	<hr/>		~							
Hydro power control		~	~		\checkmark					
Hydro pulsation										
Superwhin®										
CleoClean									~	~
Hydro 2 pumps										~
Operation										
Poolmaster One	\checkmark	\checkmark	\checkmark							
Poolmaster Touch				\checkmark	\checkmark	\checkmark				
Poolmaster Deluxe							 Image: A start of the start of	 	~	 Image: A start of the start of
Number of Jets				-			-			
Spa jets - bottom	20		20	20		20	20		20	
Spa / Hydro combi floor										20
Hydro jets - side		4	4		4	4		6	6	8
Hydro jets - feet		2 x 2	2 x 2		2 x 6	2 x 6		2 x 2	2 x 2	2 x 12
Hydro jets - back		2 x 2	2 x 2		2 x 6	2 x 6		2 x 12	2 x 12	2 x 12
Colour parts				_			_			
Standard in chrome		~		\checkmark	~			\checkmark	\checkmark	
Special finishes (optional)		 Image: A start of the start of			×		~			·
Optional							_			
Bath rim combination										
Colour lighting LED										
Overflow/empty/walk-in										
Hydro water heating		×	✓		~	×			×	
Accessories										
Handle	\checkmark	\checkmark	\checkmark	\checkmark	\checkmark	\checkmark	\checkmark	\checkmark	\checkmark	\checkmark
Neck pillow	~	\checkmark	\checkmark	\checkmark	\checkmark	\checkmark	\checkmark	\checkmark	\checkmark	\checkmark
Bath oils	\checkmark	\checkmark	\checkmark	\checkmark	\checkmark	\checkmark	\checkmark	\checkmark	\checkmark	\checkmark

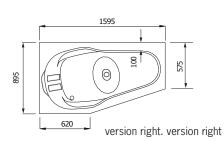
WHIRLPOOL RELAX

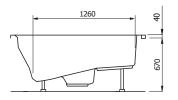
DIMENSIONS

Monola

700 L/R

1600 x 900/600 mm Capacity. Capacity. 232L (incl. 1pers.)

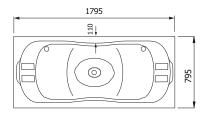


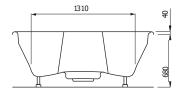


Imaza

750

1800 x 800 mm Capacity. Capacity. 320L (incl. 1pers.)

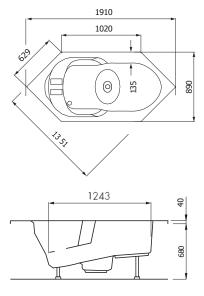




Iseda

720

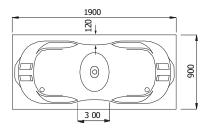
1910 x 890 mm Capacity. Capacity. 246L (incl. 1pers.)

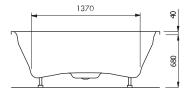


Ladiva

760

1900 x 900 mm Capacity. Capacity. 362L (incl. 1pers.)

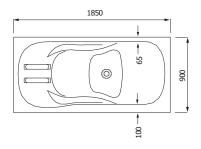


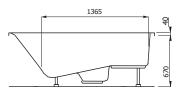


Solero

740

1850 x 900 mm Capacity. Capacity. 320L (incl. 1pers.)

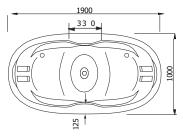


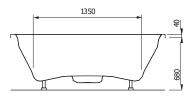


Pareva

770 1900 x 1000 mm Capacity. Capacity. 390L (incl. 1pers.)







CLEOPATRA 41

Depth +/- 600 mm All Luxus baths & whirlpools come with frame, adjustable legs and drain.

Spenida

1950 x 1700 mm

Capacity. Capacity. 445L (incl.

1950

001

0

1438

310

1700

60

6

690

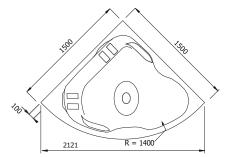
795

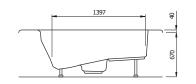
1pers.)

Almeda

780

1500 x 1500 mm Capacity. Capacity. 375L (incl. 1pers.)

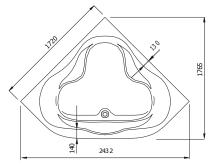


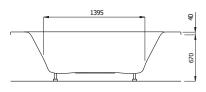




790

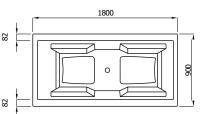
1720 x 1720 mm Capacity. Capacity. 479L (incl. 1pers.)



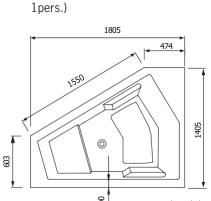


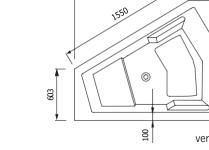
LoungePool

840



1307



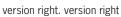


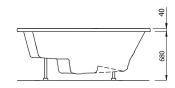
LoungePool

1800 x 1400/600 mm

Capacity. Capacity. 375L (incl.

850 L/R





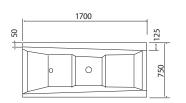
1800 x 900 mm Capacity. Capacity. 340L (incl. 1pers.)

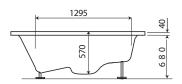
Depth +/- 600 mm All Luxus baths & whirlpools come with frame, adjustable legs and drain.

Minerva

900

1700 x 750 mm Capacity. Capacity. 235L (incl. 1pers.)

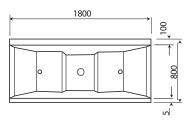




Antonia

910

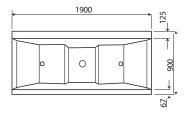
1800 x 800 mm Capacity. Capacity. 320L (incl. 1pers.)

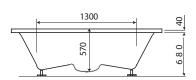




Antonia

Capacity. 360L (incl. 1pers.)

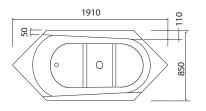


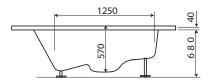


Bellona

930

1910 x 850 mm Capacity. Capacity. 240L (incl. 1pers.)

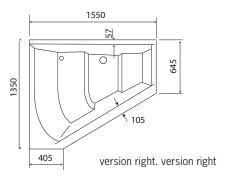


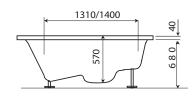




940

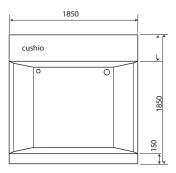
1550 x 1350 mm Capacity. Capacity. 375L (incl. 1pers.)

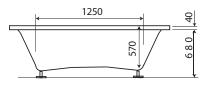





Carmenta

950 1850 x 1850 mm Capacity. Capacity. 440L (incl. 1pers.)







THE VITAL EFFECT OF A CLEOPATRA WHIRLPOOL

You probably know the stories about Cleopatra taking a daily donkey milk bath because it would keep her young and healthy forever. Bathing has been around for centuries and recurs in different cultures where relaxing, well-being and health are key.

The effects of bathing:

- Research on the psychological effect of taking a bath found that bathing makes you produce the happiness hormone serotonin. In addition, the warm water was found to take away stress and thus lead to more relaxation.
- Research from Radboud UMC attributes the relaxed feeling to the effect of warm water on your body. This is because it causes the blood vessels in your skin to dilate. This increases your heart rate and energy, without you having to exert yourself. You burn more calories taking a bath than lying on the couch, for example.

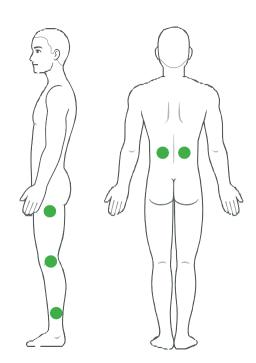
Benefits of a hot bath and/or whirlpool:

- **Burning calories** in a hot bath. As the body's core temperature rises, so does its metabolism.
- **Relieve muscle pain**: a hot bath relieves muscle pain and a whirlpool massages muscles for faster recovery after exercise.
- **A good night's sleep:** body temperature rises while taking a bath. This means that one must cool down again after taking a bath. This cooling process also happens before one goes to sleep. In short, cooling down triggers the brain to relax.
- **Better circulation:** warm temperatures cause your blood vessels to open wider. This not only promotes sleep, but also blood circulation in the body. The warm temperature also makes you sweat faster which has a purifying effect. Make sure to replenish the lost fluids: drink plenty of water.
- **Reducing stress and tension:** delightful massage with the possible addition of essential oils stimulates the senses.
- •

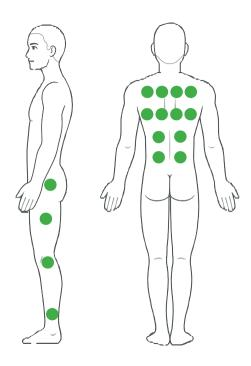
In case of health complaints, always consult your GP before bathing.

Every whirlpool system in our range provides relaxation and massage. Of course, the effects of this massage depend strongly on the system used: air from the bottom for a tingling soft massage, hydro from the bath wall and bottom for a powerful effective point massage.

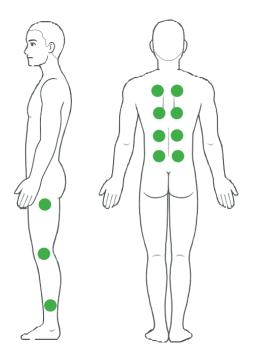
MASSAGE POINTS PER WHIRLPOOL SYSTEM



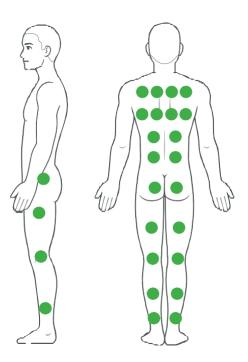
COMFORT WHIRLPOOL



MASSAGE WHIRLPOOL



RELAX WHIRLPOOL



FULL BODY MASSAGE WHIRLPOOL

COMFORT WHIRLPOOLS

The Comfort line whirlpools are high-quality massage baths that do not skimp on quality. Via the Poolmaster One control, you can easily switch the system on and off and reduce the force of water or air in no time.

The systems are equipped with a number of basic functions as standard and can be expanded with options and accessories (depending on system and bath type). The systems can also be finished in special finishes.



SPA SYSTEM

Here, air is blown into the bath from the bottom, not straight up but parallel to the bath bottom for even more massage effect. The result is a continuous flow of many thousands of bubbles, sparkling, large and small, massaging the body.



HYDRO SYSTEM

The pretty little jets in the side wall are the hydro(water) jets, which provide a water jet that has a powerful and massaging effect on your back, legs and feet. You can adjust the power (harder or softer) using the controls.



COMBI SYSTEM (SPA/HYDRO)

The combi system cleverly combines the powerful water jets from the side with the bubble effect of the thousands of large and small bubbles from the bottom. But if you wish, you can also switch off either!

COMFORT SPA





OPERATION

Poolmaster One

INCLUDING

- Overflow/empty combination -+/- for more or less
- bubbles Spa afterblow

OPTIONAL

- Axor bath tub rim combination
- Walk-in combination
- 2x LED colour illumination
- Control frame in black or grey, standard version is white
- Special finishes

ACCESSORIES

- Handles
- Neck pillow
- Bath oils

NUMBER OF JETS

COMFORT HYDRO



OPERATION

Poolmaster One

INCLUDING

• Overflow/empty combination +/- for more or less powerful water jets

OPTIONAL

- Axor bath tub rim combination
- Walk-in combination
- 2x LED colour illumination
- Bath heating
- Special finishes

ACCESSORIES

- Handles
- Neck pillow
- Bath oils

NUMBER OF JETS



COMFORT SPA & HYDRO





OPERATION

Poolmaster One

INCLUDING

- Overflow/empty combination
- +/- for more or less bubbles
- +/- for more or less powerful water jets
- Spa afterblow

OPTIONAL

- Axor bath tub rim combination
- Walk-in combination
- 2x LED colour illumination
- Bath heating
- Special finishes

ACCESSORIES

- Handles
- Neck pillow
- Bath oils

NUMBER OF JETS

RELAX WHIRLPOOLS

The Relax whirlpools are exclusive systems with beautiful design elements; an attractive glass Touch control and small but effective back and foot jets. As standard, the systems are equipped with a number of basic functions, which can be expanded with options and accessories (depending on system and bath type). It is also possible to finish the colour parts with special finishes.



SPA SYSTEM

Here, air is blown into the bath from the bottom, not straight up but parallel to the bath bottom for even more massage effect. The result is a continuous flow of many thousands of bubbles, large and small, massaging the surface of the skin. Pulsating the air system is also a standard option.

HYDRO SYSTEM

The pretty little jets in the bath wall are the hydro(water) jets, which provide a water jet that has a powerful and massaging effect on your back, legs and feet. Using the controls, the pulsation and power can be regulated (harder or softer).



COMBI SYSTEM (SPA/HYDRO)

The combi system cleverly combines the powerful water jets from the bath wall with the bubble effect of the thousands of large and small air bubbles from the bottom. But if you wish, you can also switch off either!

RELAX SPA





OPERATION

Poolmaster Touch

INCLUDING

- Overflow/empty combination +/- for more or less bubbles
- Spa afterblow
- Spa pulsation

OPTIONAL

- Axor bath tub rim combination
- Walk-in combination
- 2x LED colour illumination
- Control frame in black or grey, standard version is white
- Special finishes

ACCESSORIES

- Handles
- Neck pillow
- Bath oils

NUMBER OF JETS

RELAX HYDRO



OPERATION

Poolmaster Touch

INCLUDING

- Overflow/empty combination +/- for more or less powerful water jets •
- Hydro pulsation .

OPTIONAL

- Axor bath tub rim combination
- Walk-in combination .
- 2x LED colour illumination .
- Bath heating •
- Special finishes •

ACCESSORIES

- Handles .
- Neck pillow
- Bath oils .

NUMBER OF JETS



RELAX SPA & HYDRO





OPERATION

Poolmaster Touch

INCLUDING

- Overflow/empty combination
- +/- for more or less bubbles
- +/- for more or less powerful water jets
- Spa afterblow
- Spa and Hydro pulsation

OPTIONAL

- Axor bath tub rim combination
- Walk-in combination
- 2x LED colour illumination
- Bath heating
- Special finishes

ACCESSORIES

- Handles
- Neck pillow
- Bath oils

NUMBER OF JETS

MASSAGE WHIRLPOOLS

The Massage whirlpool systems are unrivalled in terms of performance and functionality. The systems are easy to operate via the digital display and each system allows infinitely variable power adjustment or pulsing.

The hydro and spa/hydro system also includes the Superwhirl® function and afterblow of all jets (Cleo Clean) for optimum hygiene as standard. If you wish to further decorate the bath with Bluetooth music, colour lighting and heating, this is possible. It is also possible to finish the colour parts with special finishes.



SPA SYSTEM

Here, air is blown into the bath from the bottom, not straight up but parallel to the bath bottom for even more massage effect. The result is a continuous flow of many thousands of sparkling, large and small air bubbles massaging the surface of the skin.



HYDRO SYSTEM

The pretty little jets in the bath wall are the hydro(water) jets, which provide a water jet that has a powerful and massaging effect on your back, legs and feet. Using the controls, the pulsation and power can be regulated (harder or softer).



COMBI SYSTEM (SPA/HYDRO)

The combi system cleverly combines the powerful water jets from the bath wall with the bubble effect of the thousands of large and small air bubbles from the bottom. But if you wish, you can also switch off either!



SUPERWHIRL®

The Superwhirl[®] function has been developed for the discerning user. When switched on via the display, the hydro pump and air blower are switched on simultaneously, blowing all the air from the blower directly into the venturi of the water jets. This creates a very powerful water jet that provides a good hard massage.

If desired, the Superwhirl[®] function can be turned up and down or pulsed via the display.

MASSAGE SPA





OPERATION

Poolmaster Deluxe

INCLUDING

- Overflow/empty combination
- +/- for more or less bubbles
- Spa afterblow
- Spa pulsation

OPTIONAL

- Axor bath tub rim combination
- Walk-in combination
- 2x LED colour illumination
- Special finishes
- Bluetooth sound module

ACCESSORIES

- Handles
- Neck pillow
- Bath oils

NUMBER OF JETS

MASSAGE HYDRO



OPERATION

Poolmaster Deluxe

INCLUDING

- Overflow/empty combination
- +/- for more or less powerful water jets
- Hydro pulsation
- Superwhirl
- Cleo Clean

OPTIONAL

- Axor bath tub rim combination
- Walk-in combination
- 2x LED colour illumination
- Bath heating
- Special finishes
- Bluetooth sound module

ACCESSORIES

- Handles
- Neck pillow
- Bath oils

NUMBER OF JETS



MASSAGE SPA & HYDRO





OPERATION

Poolmaster Deluxe

INCLUDING

- Overflow/waste combination
- +/- for more or less bubbles
- +/- for mor or less powerful water jets
- Spa and hydro pulsation
- Cleo Clean
- Superwhirl

OPTIONAL

- Axor bath tub rim combination
- Walk-in combination
- 2x LED colour illumination
- Bath heating
- Special finishes
- Bluetooth sound module

ACCESSORIES

- Handles
- Neck pillow
- Bath oils

NUMBER OF JETS

FULL BODY MASSAGE WHIRLPOOL

Combi jets (air + water jets) in the bath bottom send tantalising bubbles and/or massaging water jets to the whole body. Back, feet, legs and hips are massaged from the back, feet and sides with active water jets. You can adjust the rhythm and strength of the hydro jets (water jets) and of the spa jets (bubbles). You can also adjust the strength of the massages in adjust the back, so you can, for example, get a light massage in the back while the legs and feet are vigorously addressed. With this system, you have a very wide range of treatments at your disposal; from gentle relaxing massage to very active treatments all over the body. As standard, this system is equipped with Superwhirl, CleoClean and 2 hydro pumps.



SPA SYSTEM

Here, air is blown into the bath from the bottom, not straight up but parallel to the bath bottom for even more massage effect. The result is a continuous flow of many thousands of sparkling, large and small air bubbles massaging the surface of the skin.



HYDRO SYSTEM

The pretty little jets in the bath wall are the hydro(water) jets, which provide a water jet that has a powerful and massaging effect on your back, legs and feet. Using the controls, the pulsation and power can be regulated (harder or softer).



COMBI SYSTEM (SPA/HYDRO)

The combi system cleverly combines the powerful water jets from the bath wall with the bubble effect of the thousands of large and small air bubbles from the bottom. But if you wish, you can also switch off either!



FULL BODY MASSAGE

Unique system developed by Cleopatra for the demanding user looking for a full-body massage. The water jets are placed not only in the side wall but also in the bottom - creating a wonderful massage that can be adjusted in power.



FULL BODY MASSAGE



OPERATION

Poolmaster Deluxe

INCLUDING

- Overflow/empty combination .
- •
- +/- for more or less bubbles +/- for more or less powerful water jets •
- Spa + Hydro pulsation •
- Cleo Clean •
- Superwhirl •
- 2 x Hydro pumps •

OPTIONAL

- Axor bath tub rim combination •
- Walk-in combination
- 2x LED colour illumination
- Bath heating
- Special finishes • •
- Bluetooth sound module

ACCESSORIES

- Handles •
- . Neck pillow
- Bath oils •

NUMBER OF JETS

SUPERWHIRL®

The Superwhirl[®] function has been developed for the discerning user. When switched on via the display, the hydro pump and air blower are turned on simultaneously, blowing all the air from the blower directly into the venturi of the water jets. This creates a very powerful water jet that provides a good hard massage. If desired, the Superwhirl[®] function can be turned up and down or pulsed via the display.

Superwhirl[®] is standard with Massage systems (hydro, spa/hydro) and Full body massage.






CLEOCLEAN

A clean whirlpool system is a good start for your next bath. Rinsing the system regularly with a Cleopatra cleaner is a good way to ensure years of bathing pleasure. To ensure that the pipes are blown through after use, we introduce Cleo Clean. After the bath, both the air pipes of the Spa system and the pipes of the hydro system are blown through. This ensures that residual water is also blown out of the water jets. In short, the ideal way to maintain your system.

CleoClean is standard with Massage systems (hydro, spa/hydro) and Full body massage.



OXYNATION 02 - OXYGEN BATH

Large amount of very fine air bubbles are sent into the bathtub from two points. The bath water turns milky white because of the millions of very tiny air bubbles. Your skin is pampered with a very large dose of oxygen. The result is the intensive cleansing and regeneration of the skin and the acquisition of new energy. A treat for body and mind.

So why does oxygen work to make our skin softer and softer? The theory behind oxygenated beauty is that we all need oxygen to survive. Oxygen is what revives and replenishes the cells in our body. However, the pollutants in our environment have greatly reduced our oxygen levels. It is also a fact that as we age, oxygen does not reach our skin cells as efficiently, leading to the ageing process.

If you want beautiful, glowing, clear skin, you need an ⁰² experience. A 20-minute bath cycle in our oxygen-enriched bath is enough for a wellness treatment like no other.





OXYNATION⁰²

Separate system built into a bath or to be combined with Massage whirlpool systems.

OPERATION:

Poolmaster Deluxe

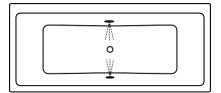
- •
- On /off 2 injection jets •
- Pump •
- Suction grid •

OPTIONAL:

- Axor bath tub rim combination •
- •
- Overflow/empty/walk-in Colour lighting RGB (2 spots) Bluetooth sound module •
- •

ACCESSORIES

- Handles
- Neck pillow •





WHIRLPOOL BUILT-IN STATION

Have you purchased a bath other than a Cleopatra bath, but still want to enjoy a Cleopatra whirlpool system? Then it is possible, if a number of conditions are met, to deliver the bath to our installation centre. You can equip the bath according to your wishes by using the various options. Extra jets for foot or back jets, underwater lighting, pulsation are some examples of possible options.

The focus is always; we make the whirlpool the way you want it. We exclusively build whirlpool systems in sanitary acrylic baths. Ask about the possibilities in advance.









PROFESSIONAL USERS


Cleopatra markets a complete line of beautiful baths and whirlpools, developed to meet the high demands and specific wishes of professional users. As a professional user, the comfort, luxury and appearance of baths and whirlpools are important to you. You also place high demands on hygiene, ease of use, durability and efficiency.

You will find Cleopatra's products in various hotels, fitness centres, public saunas and holiday parks. For each customer, we design a tailor-made system to meet all requirements and wishes.


Contact us about the possibilities.











OPTIONS & ACCESSORIES

Extra Spa Jets

For whirlpools from the Comfort or Deluxe line, whirlpools in the spa system additional spa jets possible.

Here, installation of additional jets per two applies.

Extra Hydro Jets

Would you like two additional jets at the feet or in the back? The possible positions of additional hydro jets are indicated in the drawing for each bath.

Do note the maximum number of jets indicated for each bath.

Installation of additional jets applies per two pieces.

LED colour illumination 2 units

A highlight while relaxing in the bath. An atmospheric option surrounds your body with an exciting play of twinkling and colourful lights:

The colours purple, yellow, blue, red and green can be admired continuously or sequentially.

Bath oils

Specially developed for use in whirlpools, the skin-caring bath oils are gentle on your skin and do not affect the whirlpool system.

Available in the following scents:

Mediterranean Cleopatra's perfume Dried wood Eucalyptus Bergamot





Hydro bath heater

Hydro bath heating allows you to keep the bath water at a constant temperature. The heater runs evenly with the hvdro controls.

Standard power is 1.5 kW.

Exception: 2 kW at Luxus Almeda, Spenida, Magadi and LoungePool 850.

Bath heater not possible:

- separate bath \rightarrow \rightarrow
- Spa system



Handle

The beautifully shaped

out more easily.

handles help you get in and



Neck pillow

Lay your head on this soft, comfortable pillow and the material will form around your head. The cushion is made of a waterproof foam (application depends on the model of bath).

Whirlpool cleaner

Specially developed for cleaning whirlpool systems.









Poolmaster One



The Poolmaster One is a flat control mounted on the bath rim. This control is standard with the Comfort systems and is easy to operate. It is possible to control the intensity of the air or water by holding the symbol down longer. Depending on

the system and options chosen, the following functions are available: air, water, plus/minus and lighting.

Poolmaster Touch



The Smart Relax whirlpools use the Poolmaster Touch: a luxurious, extremely practical control made of glass. The control is designed for optimum ease of use and hygiene. The symbols on the control light up when subtly touched. Depending on the chosen system and options, the following functions are available: air, water, plus/min, pulsation, ^{o2} micro bubbles and lighting.

Poolmaster Deluxe



Massage whirlpools use the Poolmaster Deluxe: a luxurious, highly practical digital control made of glass. The control is designed for optimum ease of use and hygiene. The symbols on the control light up when subtly touched. Depending on the system and options chosen, the following functions are available: air, water, plus/ min, pulsation, ⁰² micro bubbles and illumination.

Operation LED lighting



The LED lighting option, for a bathtub <u>without a</u> system, comes with a round chrome control knob located on the entry side of the bathtub. This is controlled via a knob

easy to operate, such as on/off, colour switching and fixing the colours red, green, blue, purple & yellow.

Taps & bathtub rim combination



The taps (fittings) on Cleopatra baths are by Axor, the brand of Hansgrohe, the top manufacturer of taps.

This pre-assembled bathtub rim thermostat with hand shower is available in the most common Axor versions and comes complete with:

- \rightarrow A thermostat Recessed
- \rightarrow $\,$ hand shower Stop and
- \rightarrow diverter tap

See page 74 for more information on different colours of coatings.



Cleoplus

Luxury overflow & drain combination

This overflow/empty combination comes standard with:

- → All Cleopatra baths with whirlpool system
- → All Luxus Line and LoungePool baths without system

The Cleoplus is also available as an **option** for baths without a system: \rightarrow Premium Line

 \rightarrow WellPool

Cleofill



Luxury overflow, drain & inlet combination


This overflow, drain and inlet combo comes standard with:

 \rightarrow All bath taps

Instead of a tap spout on the bath rim, you can opt for this bath filler combination. Here, the bath is filled via the overflow, which also acts as a walk-in combination and is also a drain combination.

SPECIAL FINISHES

Sometimes products and ranges need a small change to make the bathroom even more to your taste. With Cleopatra special finishes, we individualise our products according to the customer's personal wishes with an eye for detail. These can be surfaces in acrylic or specially coloured built-in parts for the bath or whirlpool. The special finishes are possible for every bath and whirlpool (with the exception of the freestanding baths).



COLOURS	ARTICLE NUMBER
Bath without whirlpool system with overflow/empty combination	83001810
Bath without whirlpool system with overflow/empty/withdrawal combination	83001815
Bath incl. spa system	83001820
Bath incl. Hydro system	83001830
Bath incl. spa/hydro system	83001840
Bath incl. Massage Full Body System	83001850
Bath filler combination (incl. overflow/empty/walk-in combination)	83001860

The high-quality finishing colours are manufactured on the basis of PVD technology: a modern and environmentally friendly process for the manufacture of special surfaces. Compared to galvanised chrome surfaces, this coating is more resistant to scratches and cleaning agents and less prone to corrosion.

Personalise your bath using the different colours in our configurator: www.cleopatra.nl.



Easyfill

The Easyfill bathtub rim combination is sleekly designed and easy to use. It comes with the Raindance Select E or S hand shower as standard.

The colour LED on one of the two control buttons indicates the heat supply, the other button controls the supply quantity and switches to the hand shower. And, with one simple push, the tap no longer lets water through.









Other colours and/or versions on request.

BATHTUB RIM COMBINATIONS

Organic



Bath rim thermostat in top design by renowned designer Starck. Including Raindance Select E/S hand shower

Uno2



Bath edge thermostat, sleek and fitting any bathroom design.

Hand showers



Raindance Select S 120 3 jet hand shower.

Available in chrome as standard

Easyfill



Luxury bathtub rim combination; modern and minimalist. Including Raindance Select E/S hand shower

Starck



Bath rim thermostat in top design by renowned designer Starck.



Citterio E



Designer bathtub rim thermostat by renowned Italian designer Citterio.

Metropol



Modern bath mixer with diverter and rod hand shower.



Axor Starck hand shower 2 jet.

Available in chrome as standard



Raindance Select E 120 3 jet hand shower.

Available in chrome as standard



BATH OILS & WHIRLPOOL CLEANER

High-quality bath oils that are gentle on your skin and whirlpool system. The bottles are available in 250ml containers. Before use, always read the label for the correct dosage. Available in the scents: Mediterranean, Cleopatra's perfume, Dried Wood, Bergamot, Eucalyptus.

Whirlpool Cleaner effectively cleans your whirlpool system. Depending on use, it is recommended to regularly flush your system with Cleaner after a bath. Possibly repeat this cycle if the system is heavily soiled. The use of foam, shampoo and oily bath oils increases the need for regular cleaning.

Acrylic Polish is intended to remove small scratches and imperfections from acrylic surfaces. Deep scratches and damage should be repaired by a specialist; please contact us.

BATH OILS & CLEANERS	ARTICLE NUMBER
Mediterranean 250 ml	22165110
Cleopatra's perfume 250 ml	22165120
Dried Wood 250 ml	22165130
Bergamot 250 ml	22165140
Eucalyptus 250 ml	22165145
Set of 5 different fragrances (5 x 250 ml)	22165150
Whirlpool cleaner 1 litre	22165340
Acrylic Polish 500 ml	22165360

TECHNICAL INFORMATION

NECESSARY TECHNICAL FACILITIES

Always read the manual before installation; the latest version can be found on the website: www.cleopatra.nl.

When installing a Cleopatra whirlpool, it is important that air can enter from a heated room to under the bath. For any service work, a service hatch (min. 500 x 500 mm) must be present at the level of the spa blower/pump. In addition, the 230 V electrical connection and water supply must comply with regulations.

Spa blower 800W Hydro pump 1150W Hydro heating 1500 / 2000W * Oxynation 1350W

For a combined system, add up the capacities. Applying combined systems may result in an additional service hatch; get information about this.

*The larger capacities apply to baths with capacity > 400 litres.

GUARANTEE

All Cleopatra baths, whirlpools and taps come standard with a 2-year manufacturer's guarantee.

CLEOPATRA AND COLOUR

All baths and whirlpools are available in the usual sanitary colour: white. The fittings and visible parts are standard in chrome, optionally available in special finishes.

HYGIENE

Cleopatra whirlpools have two important features that provide maximum hygiene, without adding chemicals. The water hoses connected to the hydro jets empty and ensure that all the water drains out.


In addition, all water is automatically blown out of the air system after taking a bath (afterbath function).

We recommend taking a shower before using a whirlpool system. That way, less hair and dirt gets into the system.

USE BATH OILS & CLEANER

Cleopatra bath oils are specially developed for use in the bath and in combination with a whirlpool system.

You can clean the whirlpool system with the dedicated whirlpool cleaner. After a bath, you can add the cleaner to the bath and operate the system again.



FREESTANDING BATHS

Cleopatra freestanding baths are a jewel for every bathroom. Exclusive freestanding baths in seamless acrylic including overflow/empty combination. Quality, design and durability in 10 different bath shapes. Choose the model that best suits you and your bathroom.

The freestanding baths are easy to install, are lightweight and easy to maintain.



Bathing in

xury

tet

FREESTANDING BATHS OVERVIEW



Ameland 200 1600 x 800 x 450 mm



Fiji 210 1670 x 790 x 450 mm



Martinique 220 1770 x 900 x 420 mm



Tahiti 230 1700 x 750 x 440 mm



Texel 240 1600 x 800 x 460 mm



Corsica 250 1800 x 785 x 400 mm



La Palma 260 1700 x 800 x 450 mm



Pelican 270 1800 x 800 x 430 mm



Madeira 280 1600 x 750 x 450 mm



Reunion 290 1800 x 800 x 425 mm



(outside) 1600 x 800 x 450 mm (bottom) 1050 mm

2300 18 00









(outside) 1670 x 790 x 450 mm (bottom) 1110 mm

2300 17 00






(outside) 1770 x 900 x 420 mm (bottom) 1280 mm

2300 15 00





(outside) 1700 x 750 x 440 mm (bottom) 1360 mm


2300 14 00







Dimensions and dimension drawing page 108.





(outside) 1600 x 800 x 460 mm (bottom) 1270 mm

2300 16 00







(outside) 1800 x 785 x 400 mm (bottom) 1480 mm

2300 11 00







(outside) 1700 x 800 x 450 mm (bottom) 1180 mm

2300 12 00







(outside) 1800 x 800 x 430 mm (bottom) 1060 mm

2300 13 00






2300 18 35rounding left and right2300 18 20rounding left for corner installation2300 18 30right-hand rounding for corner

(outside) 1600 x 750 x 450 mm (bottom) 1245 mm







(outside) 1800 x 800 x 425 mm (bottom) 1290 mm

2300 18 40



WHIRLPOOL IN FREE-STANDING BATHTUB

If you opt for a freestanding bath, a whirlpool system is possible in the following baths:

- Ameland
- La Palma
- Tahiti
- Pelican
- Reunion
- Madeira

Given the limited space under the baths, it is possible to fit a Spa system. Here, air is blown into the bath from the bottom. The result is a continuous flow of many thousands of bubbles, large and small, massaging the body. The system is low-noise and easy to operate via an on/off button.



SPA MINI



OPERATION

On / off

INCLUDING

- Overflow/waste combination
- Spa afterblow

ACCESSORIES

• Bath oils

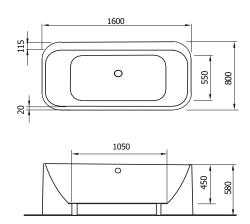
NUMBER OF JETS

16 mini air jets



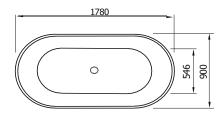
Ameland

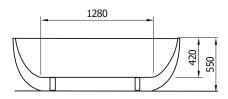
1600 x 800 x 450 mm 282 litres - 63 kg



Martinique 220

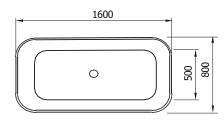
1770 x 900 x 420 mm 256 litres - 67 kg

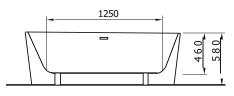




Texel 240

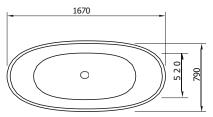
1600 x 800 x 460 mm 317 litres - 55 kg

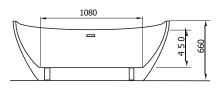




200Fiji 210

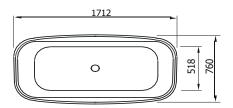
1670 x 790 x 450 mm 256 litres - 67 kg

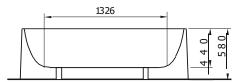




Tahiti 230

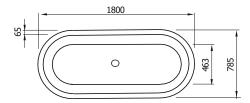
1700 x 750 x 440 mm 325 litres - 55 kg

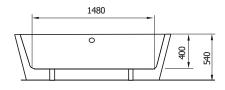




Corsica 250

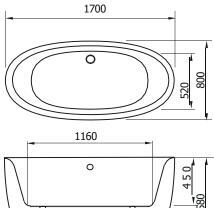
1800 x 785 x 400 mm 235 litres - 65 kg





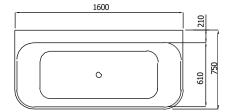
La Palma 260

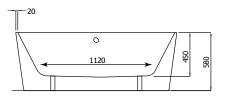
1700 x 800 x 450 mm 222 litres - 51 kg



Madeira 280

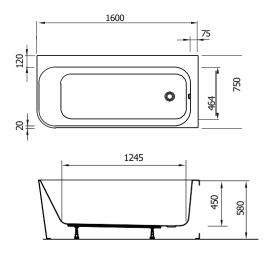
1600 x 750 x 450 mm 251 litres - 50 kg



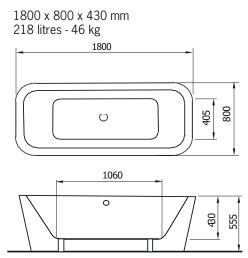


Madeira 280 right

1600 x 750 x 450 mm 251 litres - 50 kg

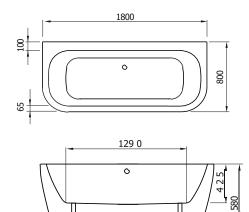


Pelican 270



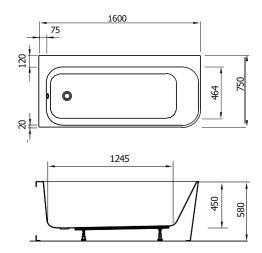
Reunion 290

1800 x 800 x 425 mm 242 litres - 60 kg



Madeira 280 links

1600 x 750 x 450 mm 251 litres - 50 kg



TECHNICAL INFORMATION

NECESSARY TECHNICAL FACILITIES

When installing a Cleopatra freestanding bath, it is important to have a drain under the bath. This drain can be connected to the overflow/empty outlet of the bath by means of a flexible hose. For any service work, you can carefully lay the bath on one side.

GUARANTEE

All Cleopatra baths, whirlpools and taps come standard with a 2-year manufacturer's guarantee.

CLEOPATRA AND COLOUR

All baths and whirlpools are available in the usual sanitary colour: white. The fittings and visible parts are chrome as standard, unless otherwise specified.

HYGIENE

Cleopatra whirlpools have two important features that provide maximum hygiene, without adding chemicals. The water hoses connected to the hydro jets empty and ensure that all the water drains out. In addition, all the water is automatically blown out of the air and water system after taking a bath (Cleo Clean).

We recommend taking a shower before using a whirlpool system. That way, less hair and dirt will enter the system.

USE BATH OILS & CLEANER

Cleopatra bath oils are specially developed for use in the bath and in combination with a whirlpool system.

You can clean the whirlpool system with the dedicated whirlpool cleaner. After a bath, you can add the cleaner to the bath and run the system.



Cleopatra offers the perfect wellness experience for individual spaces. Smart solutions for a range of unforgettable moments of personal well-being and relaxation.

If you want more information about Cleopatra, visit our website www.cleopatra.nl or contact the Cleopatra branch or partner in your country.

Cleopatra B.V. - Oostzijde 295 - 1508 EN Zaandam - The Netherlands Tel. +31 (0)75 6478200 - info@cleopatra.nl www.cleopatra.nl

Cleopatra

Cleopatra has been the Dutch manufacturer of luxury and high-quality wellness products since 1966. Our range consists of steam/shower cabins, customised steam solutions, baths, whirlpools, saunas, infrared cabins and spas. We serve both the consumer and the professional market. The most important source of inspiration for Cleopatra is water, whereby the consumer's need for relaxation comes first. In order to guarantee quality, all our products are manufactured in-house by professionals. In addition, we subject all manufactured products to

an extensive and thorough quality test. With our passion for the product and years of experience, we guarantee the highest quality and durability of all Cleopatra products.

Showroom

To get a good impression of our products, a visit to our showroom and Wellness Experience Centre in Zaandam is highly recommended. Most of our range is conveniently presented here. Our experienced staff will be happy to advise you.

Wellness Experience Centre

Try out wellness products for the bathroom yourself. Shower, steam, sauna, infrared or bath, doesn't matter. Know the feeling of the sparkling water, the beauty of the flowing design, the invigorating scents of the steam room and the massaging power of the latest whirlpool system.

Customised advice

To get good advice, we also offer you the possibility of a Cleopatra wellness advisor working with you in your home to look at the options for the ideal interpretation of your wellness space, you can contact the inside sales department to make a consultation appointment.

For more information call 075 - 6478200 or see www.cleopatra.nl

